





This presentation contains "forward-looking statements" within the meaning of the Private Securities Litigation Reform Act of 1995. Forward-looking statements are based on expectations and assumptions that we believe to be reasonable when made, but that may not prove to be accurate. By their nature, forward-looking statements involve risk and uncertainty. Consequently the company cannot guarantee their accuracy and their completeness, and actual results may differ materially from those the company anticipated due to a number of uncertainties, many of which the company is not aware of.

Additional information concerning important factors that may cause the company's actual results to differ materially from expectations and underlying assumptions, please refer to the reports filed by the company with the 'Autorité des Marchés Financiers'.

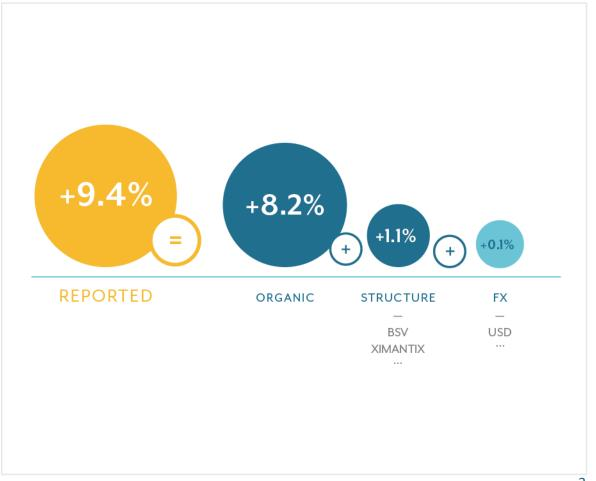
Any forward-looking statement speaks only as of the date on which it is made, and we assume no obligation to update or revise any forward-looking statement, whether as a result of new information, future events, or otherwise, except as required by law.





Q2-2019 Revenue Overview

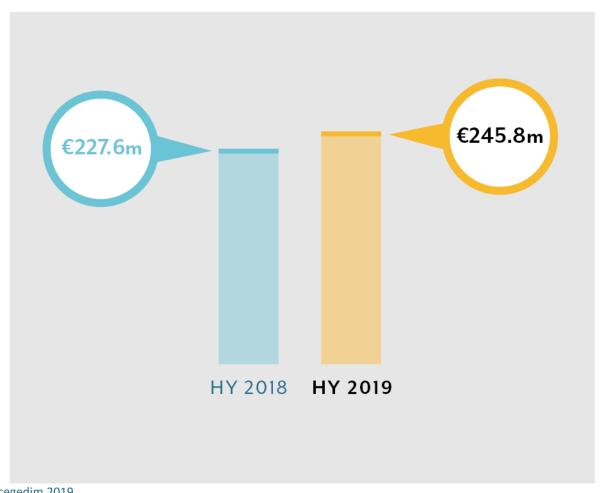


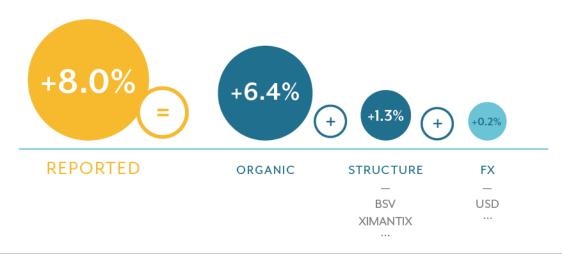


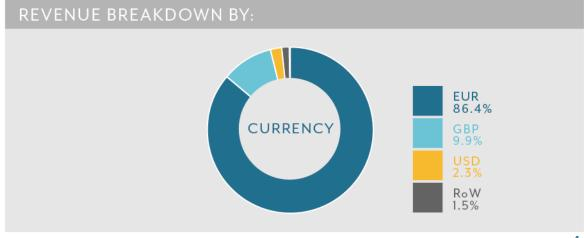




HY-2019 Revenue Overview





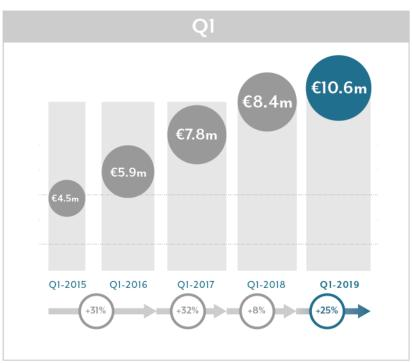


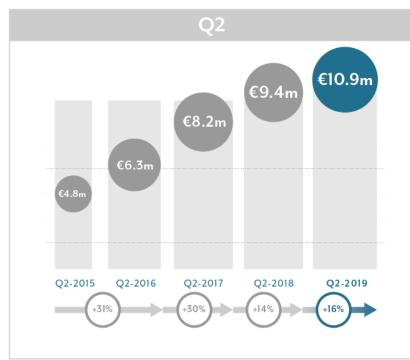
© cegedim 2019

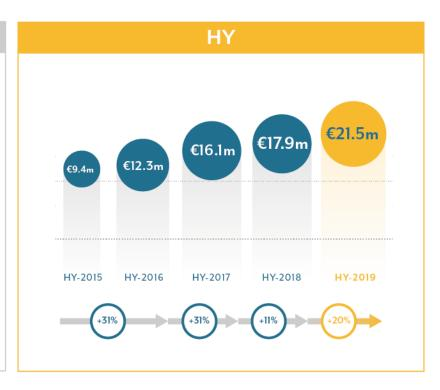




BPO Revenue Trend



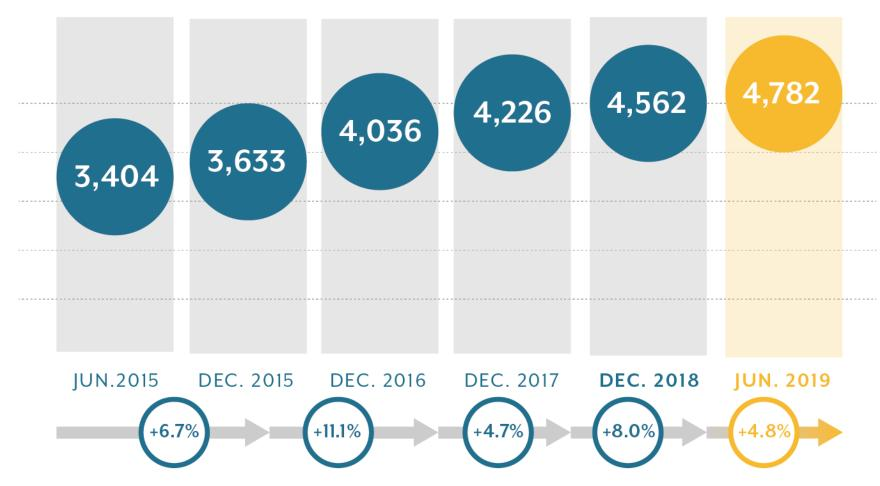








Headcount

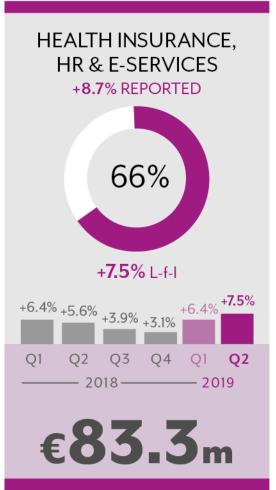


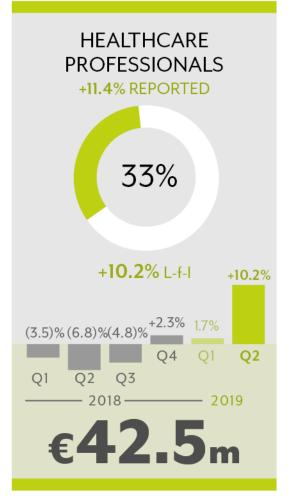


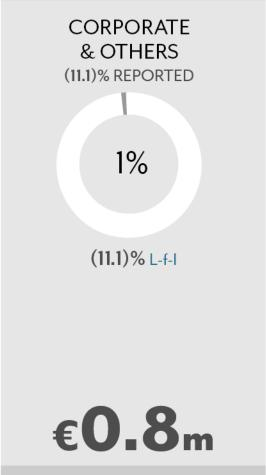


L-f-l Q2-19 Revenue growth by business group







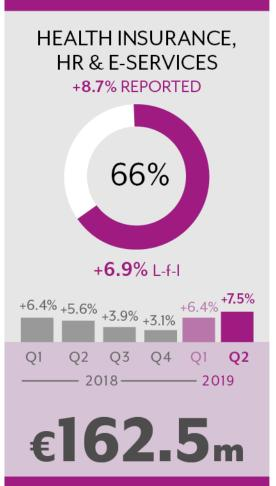


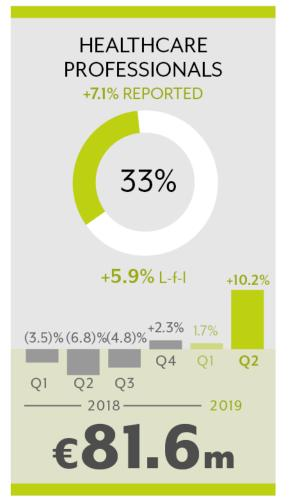


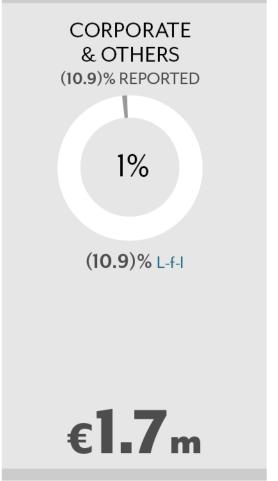


L-f-l HY-19 Revenue growth by business group













Comments by Business Group on HY19 Revenue



CEGEDIM GROUP

BIGGEST CONTRIBUTORS



Health Insurance,
HR & e-services &
Healthcare Professionals





HEALTH INSURANCE, HR & E-SERVICES

BIGGEST CONTRIBUTORS



- BPO activities
- Third-party payment flow management
- · Cegedim Health Data
- Cegedim e-business
- Cegedim SRH



HEALTHCARE PROFESSIONALS

BIGGEST CONTRIBUTORS



- Software for doctors and allied health professionals in France
- Software for doctors in UK and Romania
- Software for pharmacists in Romania



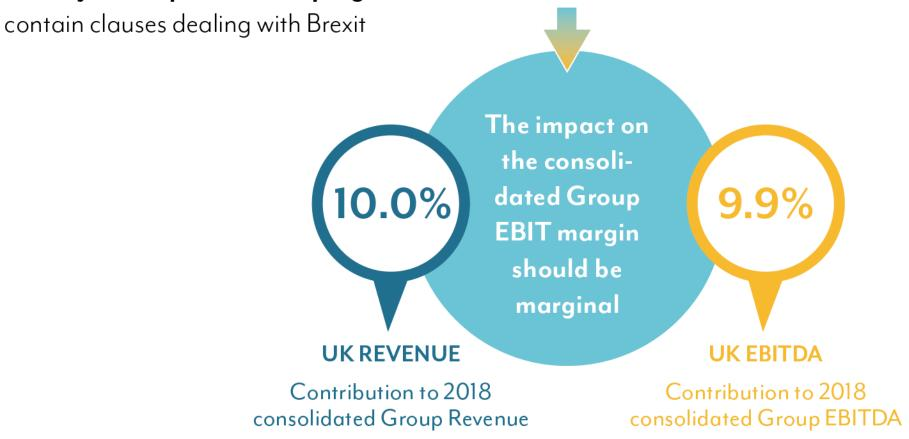




Potential Impact of Brexit

• Cegedim operates in the UK in local currency, as it does in all the countries where it operates

• No major European health program is at work in the UK and no contracts with entities in the UK







Outlook: Confident for 2019



These projections are publicy disclosed on July 25, 2019. The fact that Cegedim includes these projections in this presentation should not be taken to mean that these projections continue to be our projections as of any subsequent date.



Annexes

H1 2019

Revenue





Q1-2019 Revenue

In € thousands	Division 1	Division 2	Division 3	Group
2018 REVENUE (a) Impact of disposals 2018 Revenue before impact of disposals	72,923	38,029	989	111,941
	0	0	0	0
	72,923	38,029	989	111,941
Currency impact 2018 Revenue at 2019 exchange rate (b)	11	346	0	357
	72,934	38,375	989	112,298
2019 Revenue before impact of acquisition (c) Revenue from acquisitions 2019 Revenue	77,570	39,016	882	117,469
	1,669	84	0	1,753
	79,239	39,100	882	119,222
Organic growth ([c-b/a]	+6.4%	+1.7%	(10.8)%	+4.6%





Q2-2019 Revenue

In € thousands	Division 1	Division 2	Division 3	Group
2018 REVENUE (a) Impact of disposals 2018 Revenue before impact of disposals	76,613	38,133	947	115,693
	0	0	0	0
	76,613	38,133	947	115,693
Currency impact 2018 Revenue at 2019 exchange rate (b)	(8)	179	0	171
	76,605	38,312	947	115,864
2019 Revenue before impact of acquisition (c) Revenue from acquisitions 2019 Revenue	82,322	42,191	842	125,355
	937	281	0	1,218
	83,260	42,472	842	126,574
Organic growth ([c-b/a]	+7.5%	+10,2%	(11.1)%	+8,2%





H1-2019 Revenue

In € thousands	Division 1	Division 2	Division 3	Group
2018 REVENUE (a) Impact of disposals 2018 Revenue before impact of disposals	149,537	76,162	1,936	227,634
	0	0	0	0
	149,537	76,162	1,936	227,634
Currency impact 2018 Revenue at 2019 exchange rate (b)	3	525	0	528
	149,540	76,687	1,936	228,162
2019 Revenue before impact of acquisition (c) Revenue from acquisitions 2019 Revenue	159,892	81,208	1,724	242,824
	2,606	365	0	2,971
	162,498	81,572	1,724	245,795
Organic growth ([c-b/a]	+6.9%	+5,9%	(10.9)%	+6,4%

